
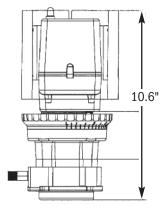
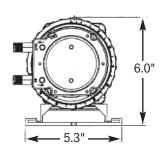
# CLASSIC - SINGLE HEAD ADJUSTABLE SPECIFICATIONS STENNER PUMPS









SHIPPING WEIGHT 9 lbs (4 kg)













THIS PUMP IS TESTED AND THIS POMP IS TESTED AND CERTIFIED BY WOA ACCORDING TO NSF/ANSI 61 FOR CONTACT WITH SODIUM HYPOCHLORITE AND WATER ONLY AND NSF/ANSI 372.



Intertek **CONFORMS TO** STD. NSF-50

CIRCULATION SYSTEM
COMPONENTS FOR SWIMMING
POOLS, SPAS, OR HOT TUBS

Agency listings vary by model. Contact factory for details.

# **FEATURES**

- · 3-point roller design assists in anti-siphon protection
- · Pump head requires no valves, allows for easy maintenance
- Self-priming against maximum working pressure, foot valve not required
- · Pump does not lose prime or vapor lock
- · Pumps off-gassing solutions and can run dry
- · Output volume is not affected by back pressure
- · Injection check valve included with models rated up to 100 psi (6.9 bar)
- · Easy to change pump tube; lubrication is not required
- · Pump tubes and pump heads interchange between models
- · Models (Santoprene® only) tested by Water Quality Association to conform to ANSI/NSF STD 61
- · Adjustable models (Santoprene® only) tested by ETL to conform to ANSI/NSF STD 50



# CLASSIC - SINGLE HEAD ADJUSTABLE SPECIFICATIONS

# STENNER PUMPS

#### **OUTPUT CONTROL**

Adjustable models only, external dial ring adjustment from 5%-100% in 2.5% increments

#### **MAXIMUM WORKING PRESSURE**

100 psi (6.9 bar) 45MHP2, 45MHP10, 45MHP22, 85MHP5, 85MHP17, 85MHP40

25 psi (1.7 bar) 45M1, 45M2, 45M3, 45M4, 45M5, 85M1, 85M2, 85M3, 85M4, 85M5

# **MAXIMUM OPERATING TEMPERATURE** 125° F (52° C)

#### **MAXIMUM SUCTION LIFT**

25 ft (7.6 m) vertical lift, based on water

#### **MOTOR TYPE**

1/30 HP, shaded pole, class B

# APPROXIMATE GEAR MOTOR RPM 26

#### **DUTY CYCLE**

Continuous

#### MOTOR VOLTAGE (AMP DRAW)

120V 60Hz 1PH (1.7)

220V 60Hz 1PH (0.9)

230V 50Hz 1PH (0.9) International

250V 50Hz 1PH (0.9) International

### **POWER CORD TYPE**

**SJTOW** 

#### **POWER CORD PLUG END**

120V 60Hz NEMA 5/15 220V 60Hz NEMA 6/15 230V 50Hz CEE 7/VII 250V 50Hz CEE 7/VII

#### **MATERIALS OF CONSTRUCTION**

**All Housings** Polycarbonate

#### **Pump Tube & Check Valve Duckbill**

Santoprene<sup>\*\*</sup>, optional Tygothane<sup>\*\*\*</sup> #1, #2, #5 tubes, FDA approved

CV Duckbill with Tygothane\*\*\* Tube Pellathane\*\*

**Pump Head Rollers HDPE** 

Roller Bushings Oil impregnated sintered bronze

Suction/Discharge Tubing, Ferrules 1/4" &

6 mm Polyethylene, FDA approved

# **Tube Fittings**

Gray: Type 1 Rigid PVC, NSF listed

Black: PP, NSF listed

# **Check Valve Fittings**

Type 1 Rigid PVC, NSF listed

Connecting Nuts PP or Type 1 Rigid PVC

Suction Line Strainer PP or Type 1 Rigid PVC body with Type 1 Rigid PVC cap, NSF listed; ceramic weight

All Fasteners Stainless steel

**Pump Head Latches** Polypropylene

### **ACCESSORY KIT SHIPPED WITH EACH PUMP**

- 3 connecting nuts 1/4" or 3/8"
- 3 ferrules 1/4" or 6 mm Europe OR 2 ferrules 3/8"
- 1 injection check valve 100 psi (6.9 bar) OR 1 injection fitting 25 psi (1.7 bar)
- 1 weighted suction line strainer 1/4", 3/8" or 6 mm Europe
- 1 20' roll suction/discharge tubing 1/4" or 3/8", white or UV black OR 6 mm white Europe
- 1 additional pump tube
- 2 additional latches
- 1 mounting bracket
- 1 manual
- Santoprene® is a registered trademark of Exxon Mobil Corporation.
- \*\* Tygothane® is a registered trademark of Saint-Gobain Performance Plastics.
- † Pellathane® is a registered trademark of The Dow Company.

# 45 Series - Adjustable Output Pump

45 Selles -	· Aujustable Ou	Approximate Output @ 60Hz						Approximate Output @ 50Hz			
Single Head Model	Maximum Pressure	Pump Tube Number	Gallons per Day	Liters per Day	Gallons per Hour	Liters per Hour	Ounces per Minute	Milliliters per Minute	Liters per Day	Liters per Hour	Milliliters per Minute
45MHP2* 45M1	100 psi (6.9 bar) 25 psi (1.7 bar)	#1 #1	0.2 to 3.0	0.8 to 11.4	0.01 to 0.13	0.03 to 0.48	0.02 to 0.27	0.56 to 7.92	0.6 to 9.1	0.03 to 0.38	0.31 to 6.32
45MHP10° 45M2	100 psi (6.9 bar) 25 psi (1.7 bar)	#2 #2	0.5 to 10.0	1.9 to 37.9	0.02 to 0.42	0.08 to 1.58	0.04 to 0.89	1.32 to 26.32	1.5 to 30.3	0.06 to 1.26	1.04 to 21.04
45MHP22° 45M3	100 psi (6.9 bar) 25 psi (1.7 bar)	#7 #3	1.1 to 22.0	4.2 to 83.3	0.05 to 0.92	0.18 to 3.47	0.10 to 1.96	2.92 to 57.85	3.3 to 66.6	0.14 to 2.78	2.29 to 46.25
45M4	25 psi (1.7 bar)	#4	1.7 to 35.0	6.4 to 132.5	0.07 to 1.46	0.27 to 5.52	0.15 to 3.11	4.44 to 92.01	5.1 to 106.0	0.21 to 4.42	3.54 to 73.61
45M5	25 psi (1.7 bar)	#5	2.5 to 50.0	9.5 to 189.3	0.10 to 2.08	0.40 to 7.89	0.22 to 4.44	6.60 to 131.43	7.6 to 151.4	0.32 to 6.31	5.28 to 105.14

#### 85 Series - Adjustable Output Pump

oo ochics -	Aujustable ou	Approximate Outputs @ 60Hz						Approximate Outputs @ 50Hz			
Single Head Model	Maximum Pressure	Pump Tube Number	Gallons per Day	Liters per Day	Gallons per Hour	Liters per Hour	Ounces per Minute	Milliliters per Minute	Liters per Day	Liters per Hour	Milliliters per Minute
85MHP5* 85M1	100 psi (6.9 bar) 25 psi (1.7 bar)	#1 #1	0.3 to 5.0	1.1 to 18.9	0.01 to 0.21	0.05 to 0.79	0.03 to 0.44	0.76 to 13.13	0.9 to 15.1	0.04 to 0.63	0.52 to 10.49
85MHP17 <sup>-</sup> 85M2	100 psi (6.9 bar) 25 psi (1.7 bar)	#2 #2	0.8 to 17.0	3.0 to 64.4	0.03 to 0.71	0.13 to 2.68	0.07 to 1.51	2.08 to 44.65	2.4 to 51.5	0.10 to 2.15	1.67 to 35.76
85MHP40° 85M3	100 psi (6.9 bar) 25 psi (1.7 bar)	#7 #3	2.0 to 40.0	7.6 to 151.4	0.08 to 1.67	0.32 to 6.31	0.18 to 3.55	5.27 to 105.14	6.1 to 121.1	0.25 to 5.05	4.24 to 84.10
85M4	25 psi (1.7 bar)	#4	3.0 to 60.0	11.4 to 227.1	0.13 to 2.50	0.48 to 9.46	0.27 to 5.33	7.92 to 157.71	9.1 to 181.7	0.38 to 7.57	6.32 to 126.18
85M5	25 psi (1.7 bar)	#5	4.3 to 85.0	16.3 to 321.8	0.18 to 3.54	0.68 to 13.40	0.38 to 7.55	11.32 to 223.40	13.0 to 257.4	0.54 to 10.73	9.03 to 178.75

\*Injection check valve included with pumps rated 26-100 psi (1.8-6.9 bar).



NOTICE: The information within this chart is solely intended for use as a guide. The output data is an approximation based on pumping water under a controlled testing environment. Many variables can affect the output of the pump. Stenner Pump Company recommends that all metering pumps undergo field calibration by means of analytical testing to confirm their outputs. The information contained in this flyer is not intended for specific application purposes. Stenner Pump Company reserves the right to make changes to prices, products, and specifications at any time without prior notice.